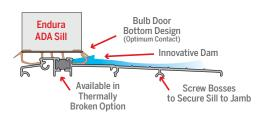


### **Endura vs. Traditional ADA Sills**

Endura's ADA Compliant Sills provide a distinct advantage over the competition with unique design features which guard the doorway from air and water infiltration.

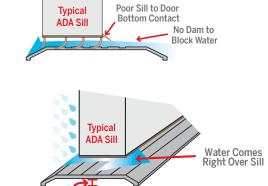
### **Endura ADA Sills**





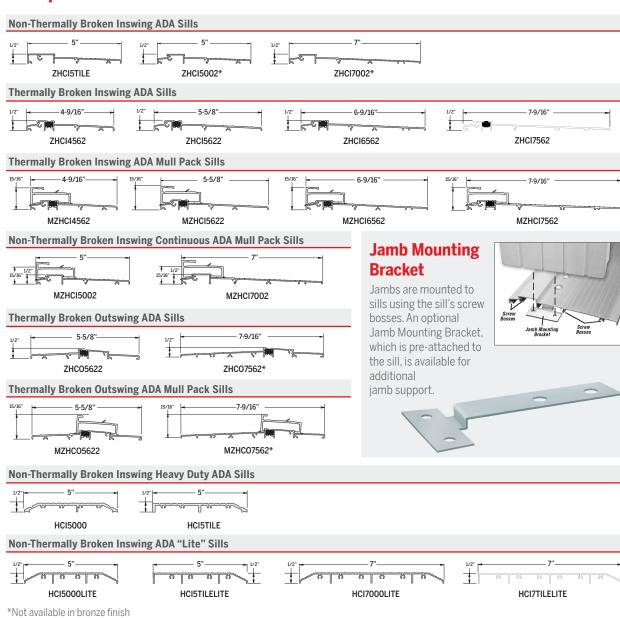
Endura's patented dam feature provides the most effective method for preventing air and water infiltration.

### **Other ADA Sills**



Other ADA Sills cannot compete with Endura. Their sills and door bottoms allow air and water to infiltrate into the home.

### **Sill Options**



### **ADA Mull Boot Sizes**



## **Aluminum Finish Options**





8817 W. Market St., Colfax, NC 27235 **1.800.334.2006** www.enduraproducts.com

The information contained in this document is the confidential and proprietary information and trade secrets of Endura Products, Inc. Any disclosure, use or dissemination of such information without the express written permission of Endura Products, Inc. is strictly prohibited. Endura Products, Inc. also owns any and all intellectual property rights embodied in such information, including patent rights, copyrights, and trademark rights, and no license of any intellectual property right is intended, nor should any license be implied, as a result of the receipt of this document.


U.S. Patents: 6,289,635; D751,932. Effective 10.17

Form# ADA-17









### **ADA SIII Details**

- **1.** Patented Dam Feature—provides the most effective method for preventing air and water infiltration through a doorway
- 2. Screw Bosses—allow for easy attachment of jambs for lasting support
- 3. Thermally Broken Option—adds an extra level of protection against extreme conditions where there is a significant temperature difference between the exterior and interior of the
- **4.** Non-Thermally Broken Option—better for environments with less significant temperature differences between the exterior and interior of the home.
- 5. Durable Aluminum

# **Tileback Design for Inswing Sills**



Tileback design allows the sill to be flush against the tile, connecting the entryway and floor with a precise fit and proper seal with no additional work required.



### **ADA Sill Features**

- All-aluminum construction available in mill (non-thermal only) or bronze sill finish
- Innovative dam seals out air and water while maintaining ADA sill height compliance
- Dellivers increased contact with door bottom
- Available in thermally broken inswing 4-9/16", 5-5/8", 6-9/16" and 7-9/16" sizes
- Available in thermally broken outswing 5-5/8" and 7-9/16" sizes
- Available in thermally broken inswing mull pack 4-9/16", 5-5/8", 6-9/16" and 7-9/16" sizes
- Accommodates most single, hinged patio and French door system configurations
- Available in non-thermally broken inswing 5", 5" (tileback), 7" and 7" (tileback) sill sizes
- Sidelite seat cap option (not available with tileback sills)

#### **ADA "Lite" Sills**

Endura's ADA Lite sills offer a less expensive option that still provides strength and performance while fitting Residential ADA Compliant requirements. Available in 5", 5" tileback and 7" tileback sill sizes.



**Less Aluminum for a Lower Cost**—uniquely supported design allows for thinner aluminum structure while maintaining strength and performance of the sill

**Tested to Perform**–400 lb. rollover testing ensures performance with necessary weight requirements

ADA Compliant-1/2" maximum threshold or top surface height, meets ADA code requirement

**Light Commercial and Multi-Family Use**—offers the same durable aluminum used in current ADA sills

**Support Bracket Option**—for extra level of securing to frame


#### **ADA Mull Boot**

Endura's ADA mull boots offer a simplified solution to the tedious process of modifying existing mulls to fit the unique contour of ADA compliant sills. This innovative product works just like a regular mull boot, and snaps right onto our ADA sills in just a few simple steps.



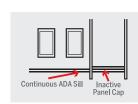
- Available in three sizes: 3-9/16" Fatboy, 4-3/8" Fatboy and 4-9/16" Fatboy
- Simplifies conversion of inswing mulls to adapt to the ADA
- Simple to use, with instructions printed directly on the boot
- Eliminates the need to cut the mull in the ADA profile—just one straight cut is all you need.

### **ADA Compliant Sidelite Seats**

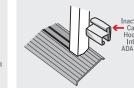


All the benefits of an ADA sill with inactive caps that can be repositioned to create a variety of multiple opening door units from the same SKU.

(Not available with tileback sills.)







# **Drilling Templates**

We offer drilling templates for screw locations to simplify setup and production for preparation of the jamb during pre-hanging.



Template for 4-9/16" up to 7"inswing/outswing sills and 7-9/16" outswing sills



Template for 7-9/16" inswing sills

